

HOW TO USE FIND A VACATION

to browse quickly to search the globe for availability.



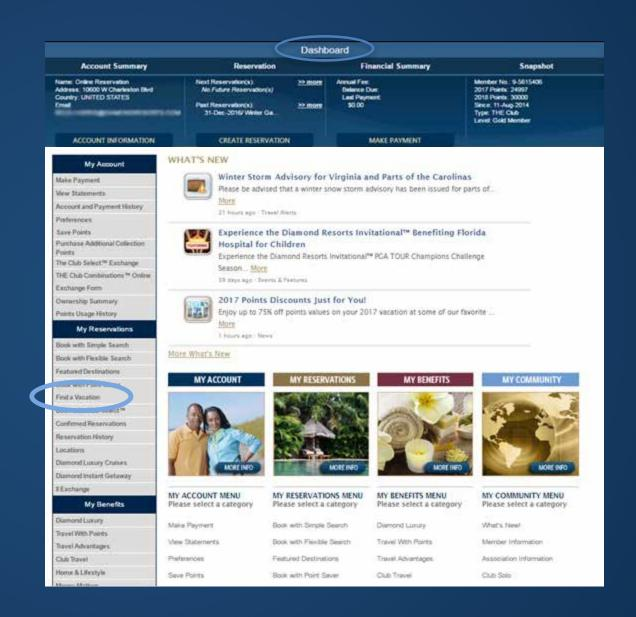
Stay Vacationed.

LET'S BEGIN

Once logged in to your account, select Find a Vacation under My Reservations in the left navigation to search availability.

Review What's New for the latest alerts and information.

All availability offered is in realtime.

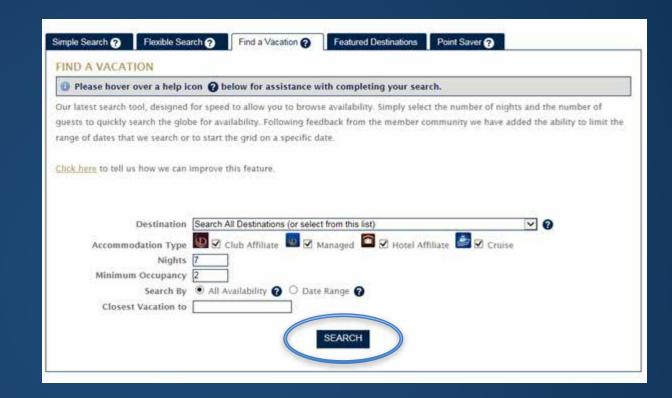


YOU CAN FIND A VACATION

Select a destination by choosing a specific location or by the resorts you have identified for your Favorites or Wishlist. If you are interested in visiting a particular area, then choose the Country then State or Province to view availability for all properties located in that region.

The Accommodation Type indicates if the resort is a Club Affiliate, a Diamond Resorts managed property, a Hotel Affiliate or a Cruise. You can un-check the boxes that you do not want to be included in your search.

Enter the number of nights you will be staying, and the number of guests. Select to search by All Availability, or a Date Range with your approximate date of arrival.



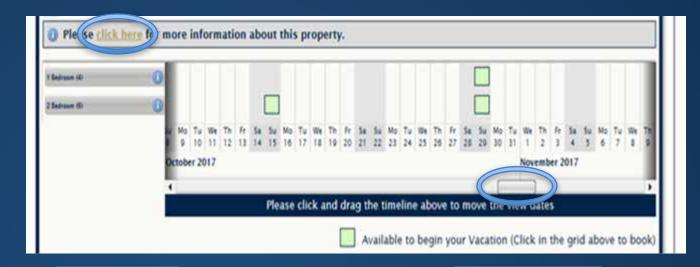
Click the search button to view the results

USING THE CALENDAR

The Find Your Vacation calendar will appear under each Club Location you select.

You can review more information on the location, review the unit types, and select weeks or months in advance.

The availability is reflected in green, along with the number of consecutive days available.



review the location information

To view different dates, slide this bar left or right

VIEWING THE RESULTS

The available unit size will appear on the left.

Choose the date by clicking on the green boxes. A pop-up box will appear with information about your selection.

Click the **BOOK IT** button when you have selected your date.

It's that easy to find your vacation!

